



Agenda

Differences between online and face to face

Maximizing interest and interaction

Setting boundaries on communication

Adjusting your attitude and expectations




Differences between Online Teaching and Face to Face Teaching



You will rely on different technology.

Traditional



Online








You will see your students in a different way.

Traditional



Online



UBC

THE UNIVERSITY OF BRITISH COLUMBIA

Empty space will seem larger.

Note 1: This is not a display error.

Note 2: Your sound did not cut out.



Long, boring lectures will seem longer.





Maximizing interest and interaction

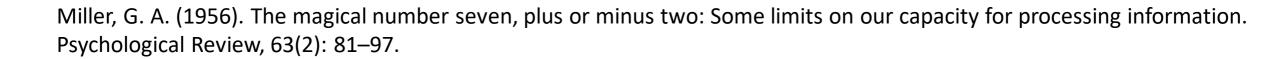


Separate content into digestible "chunks".

Before After

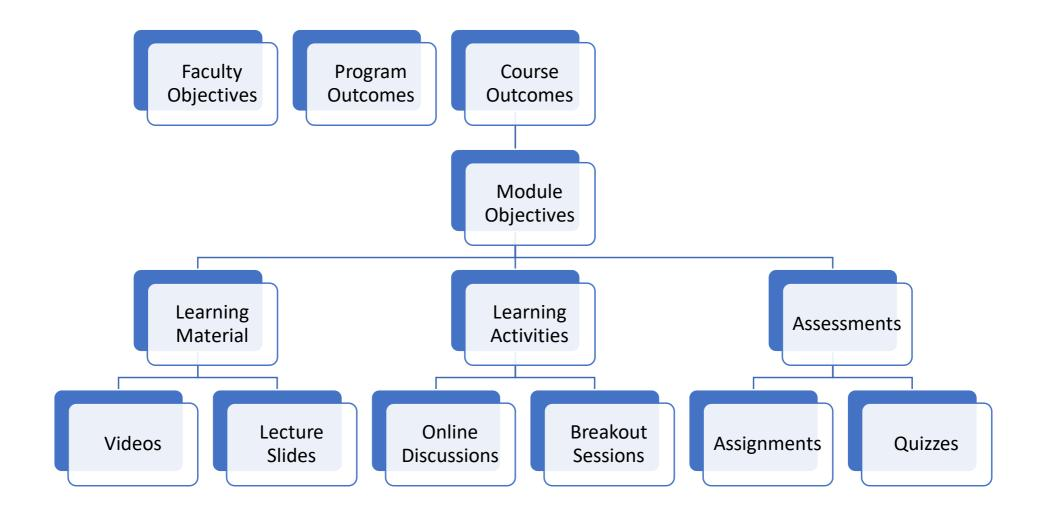
1 6 0 4 8 2 2 2 2 1 1

(604)822 - 2211





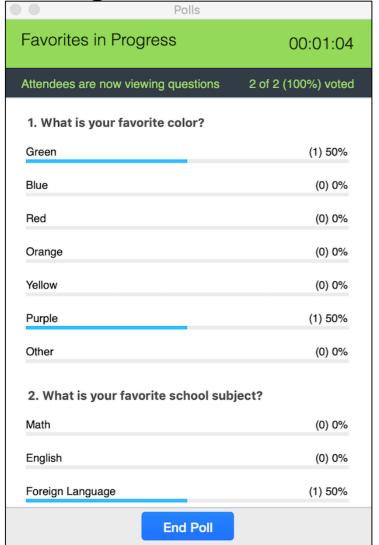
Align content and activities with objectives.



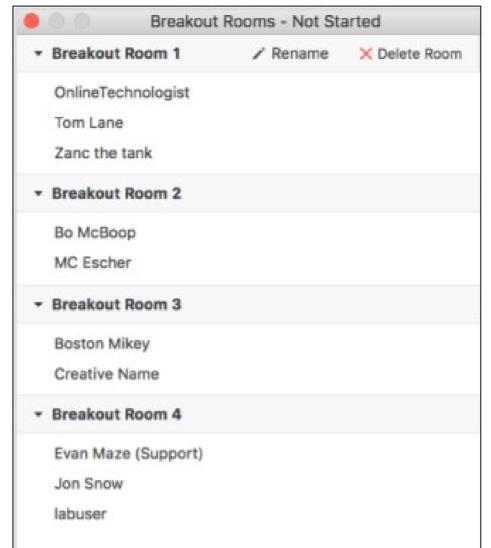


Use web conference polling and breakouts.

Polling



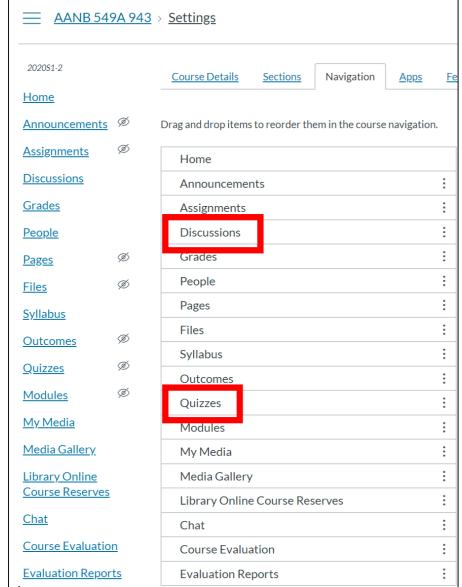
Breakout Rooms





Use the Canvas tools you never used before.

Settings

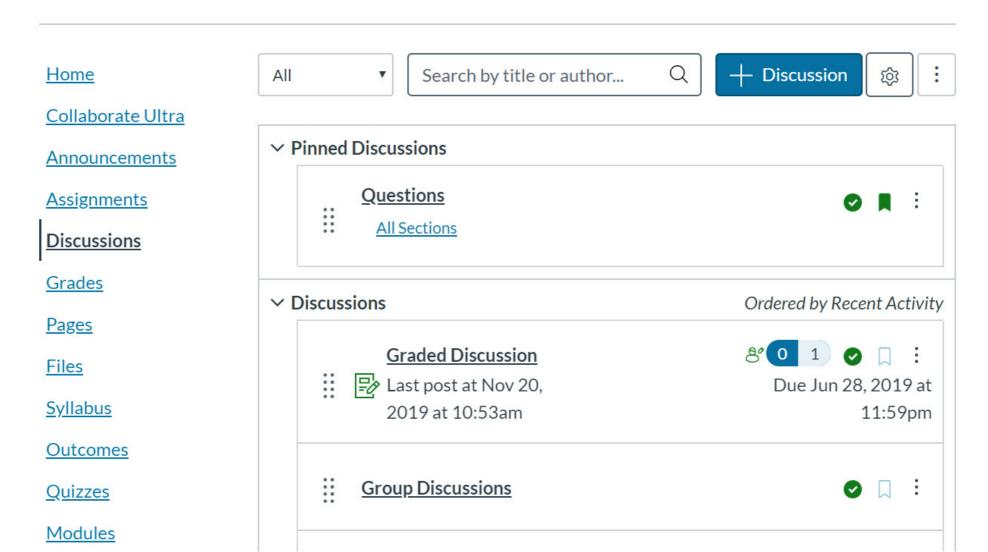


Drag items here to hide them from students. Disabling most pages will cause students who visit those pages to be redirected to the course home page. Piazza Page disabled, won't appear in navigation iClicker Page disabled, won't appear in navigation ComPAIR Page disabled, won't appear in navigation **SCORM** Page disabled, won't appear in navigation **UBC Blogs** Page disabled, won't appear in navigation **Abacus** Page disabled, won't appear in navigation CLASS Page disabled, won't appear in navigation Abacus Demo Page disabled, won't appear in navigation Collaborate Ultra Page disabled, won't appear in navigation Lockdown Browser Page disabled, won't appear in navigation Secure Exam Proctor Page disabled, won't appear in navigation



Encourage interaction outside the lecture.

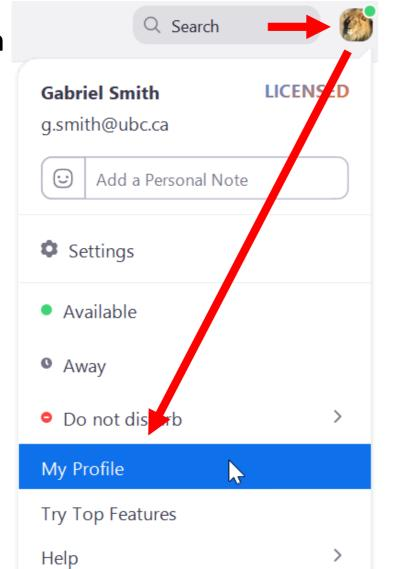
SAND100.001 > Discussions



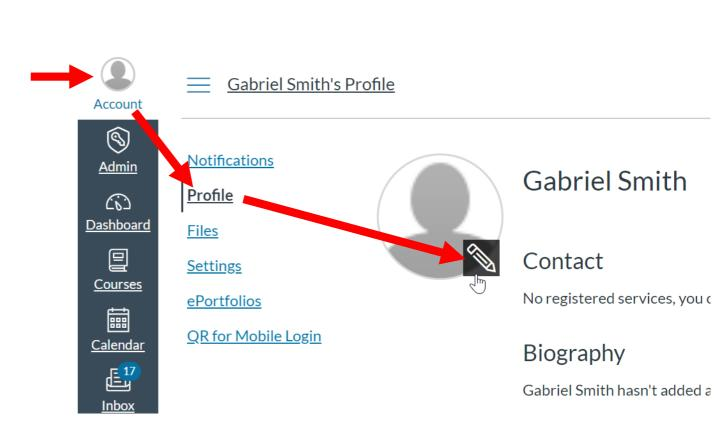


Upload profile pictures.

Zoom



Canvas





Your ideas for increasing student attention:



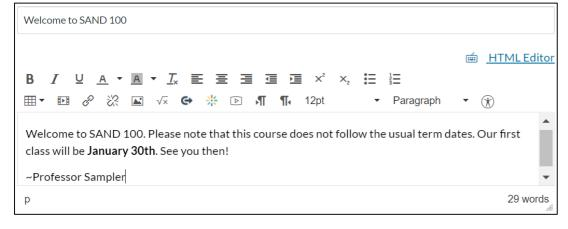
Setting boundaries on communication

How much is too much?

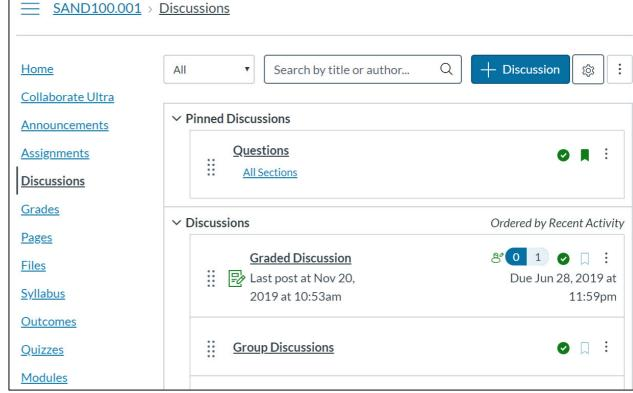


Establishing a communication policy

How will you communicate with students?



How should students communicate with you?





Reducing email

When should students email you?

When should students email your TA?

How long should students wait for a response?

Will you answer emails in the evening or on weekends?



Adjusting your attitude and expectations



Expect that things will go wrong.

Typical Issues

- Audio not working
- Audio unclear or cuts out intermittently
- Video not working
- Web conferencing system down
- Internet goes down
- Student equipment failures
- Forgot how to do something


Backup Plans

- Don't panic
- Breathe
- Take note of call-in number and PIN
- Call into session with your phone
- Prepare Moderator to take over
- Prepare alternative activity
- Inform students of backup plans



Change your perception of online teaching.

Face to Face



Online



Tell us what YOU need help with...